

2021 Half-Year Results

Hugues Chomel
Deputy CEO and CFO
Stéphane Bisseuil
Investor Relations Director



Disclaimer

- ❖ This presentation may contain forward-looking statements. Such forward-looking statements do not constitute forecasts regarding results or any other performance indicator, but rather trends or targets.
- ❖ These statements are by their nature subject to risks and uncertainties as described in the Company's annual report available on its website (www.vicat.fr). These statements do not reflect the future performance of the Company, which may differ significantly. The Company does not undertake to provide updates of these statements.
- ❖ This presentation may contain forward-looking statements. Such forward-looking statements do not constitute forecasts regarding results or any other performance indicator, but rather trends or targets.
- ❖ In this presentation, and unless indicated otherwise, all changes are based on the half-year 2021 by comparison with the half-year of 2020, and at constant scope and exchange rates.
- Further information about Vicat is available from its website www.vicat.fr



Highlights

Half-Year 2021 results
Analysis by geographical region
Balance sheet and cash-flow
2021 outlook





Half-year 2021 highlights



Strong growth in results over the first half



Sales at **€1,560 million** (+26%)

+48% increase (*lfl*) in EBITDA +137% increase (*lfl*) in EBIT Dynamic markets, well-oriented selling prices



&

Launch of low-carbon DECA product line




Cash-flow of €240 million +44% (IfI)



Highlights

> Half-Year 2021 results

Analysis by geographical region Balance sheet and cash-flow 2021 outlook





Income Statement

(€ million)	2021	2020	Change (reported)	Change (at constant scope and exchange rates)
Consolidated sales	1 560	1 304	+19.6%	+26.2%
EBITDA**	300	213	+41.0%	+48.3%
EBITDA margin (%)	19.2%	16,3%		
EBIT***	171	76	+126.3%	+137.4%
EBIT margin (%)	11.0%	5,8%		
Consolidated net income	102	29	+247.0%	+260.9%
Net margin (%)	6.5%	2.3%		
Net income, Group share	94	27	+246.3%	+256.1%

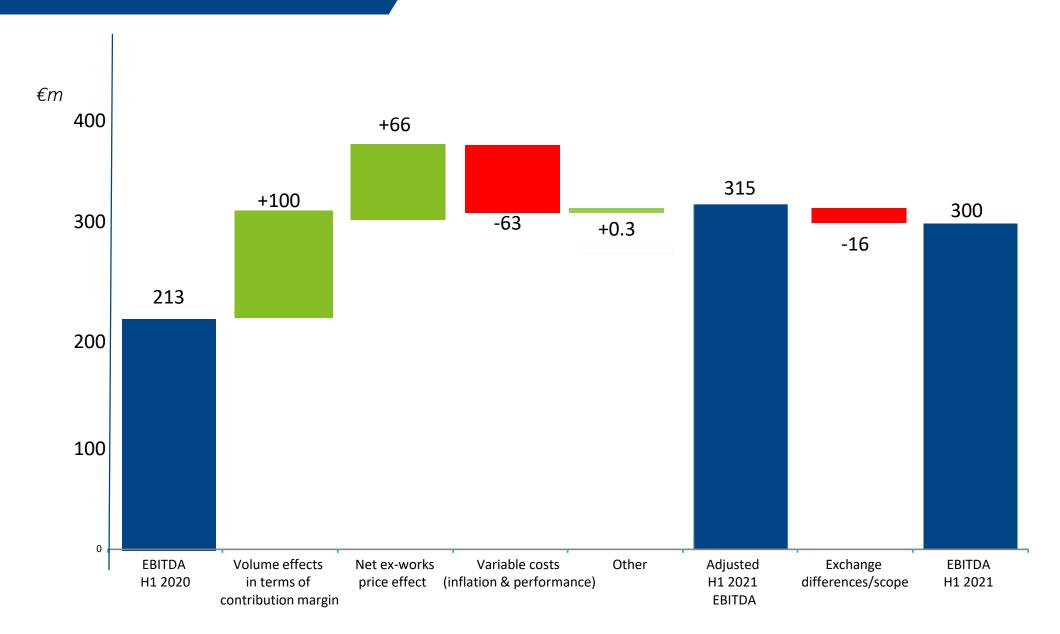
^{*}EBITDA: sum of gross operating income and other income and expenses on ongoing business.



^{*}EBIT: EBITDA less net depreciation, amortisation and provisions on ongoing business.

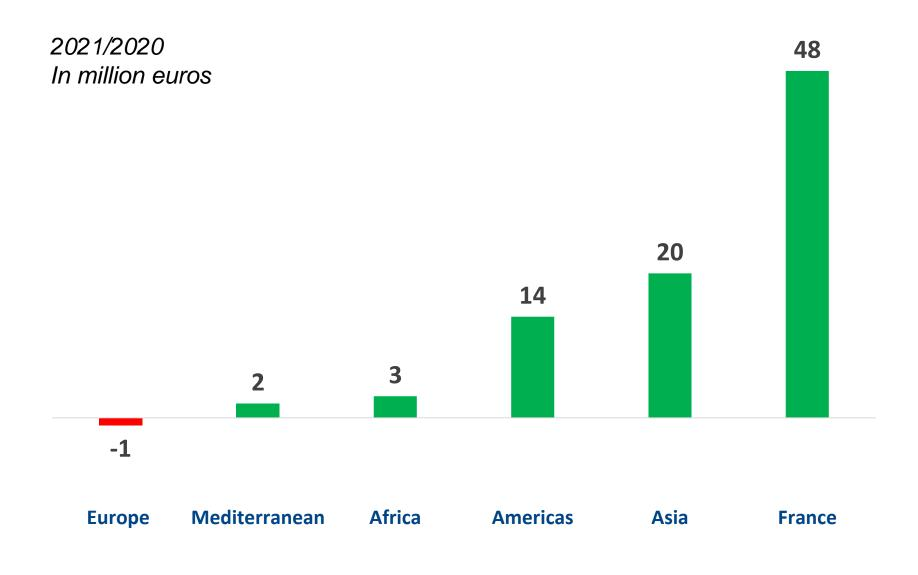
^{***}Leverage ratio: net debt/consolidated EBITDA

Change in EBITDA (by factor)





Change in EBITDA (by geographic zone)





Highlights
Half-Year 2021 Results

➤ Analysis by geographical region

Balance sheet and cash-flow 2021 outlook





France

(€ million)	2021	2020	Change (reported)	Change (at constant scope and exchange rates)
Sales	562	444	+26.5%	+25.7%
EBITDA	104	56	+83.9%	+83.7%
EBIT	66	14	+379.8%	+380.5%

- Strong improvement in performance
 - Dynamic market and favourable base effect
 - Government measures, along with steps taken by the Group, allowed it to seize growth opportunities

- EBITDA grew strongly
 - Positive volume and price effect
 - Slight increase in energy costs



Europe (excluding France)

(€ million)	2021	2020	Change (reported)	Change (at constant scope and exchange rates)
Sales	203	198	+2.5%	+5.3%
EBITDA	39	40	-1.9%	+0.8%
EBIT	19	20	-0.9%	+1.8%

- Switzerland, sales up +4%
 - Only slightly affected by the pandemic during the first half of 2020
 - EBITDA margin on consolidated sales was down slightly to 19.5%
 - Disposal of Creabeton Matériaux (lightweight precast products) on 30 June 2021

- Italy, sales up +37%
 - Vs shutdown of the business for 30 days in the first half of 2020
 - EBITDA grew by +44.5%



Americas

(€ million)	2021	2020	Change (reported)	Change (at constant scope and exchange rates)
Sales	319	298	+7.1%	+20.1%
EBITDA	70	56	+24.9%	+41.2%
EBIT	43	26	+63.3%	+86.0%

In the **United-States**

- Macroeconomic and sector environment remained favourable
- Unfavourable basis of comparison in Q2 in California
- Sales up +11% to €238 million
- EBITDA at €46 million, up +21.5%
- Ongoing construction of a 5,000 tonnes per day kiln line at Ragland, Alabama

- In **Brazil**, consolidated sales were €81 million, up +53%
 - Dynamic market trends
 - EBITDA reaches €24 million, up from €15 million
 - EBITDA margin improved by 660 basis points



Asia

(€ million)	2021	2020	Change (reported)	Change (at constant scope and exchange rates)
Sales	206	149	+38.5%	+51.2%
EBITDA	58	38	+51.3%	+65.4%
EBIT	40	19	+114.4%	+134.5%

India

- Measures taken by the Indian government to counter the situation have enabled the Group to continue operating
 - Vs H1 2020, when both the Group's plants had to shut down completely for a month
- Sales were €177 million, up +61%
- Positive pricing environment
- EBITDA was €49 million, up +88%
 - EBITDA margin rose 400 basis points to 27.6%

Kazakhstan

- Sales of €30 million, an increase of +14%
- Growth in domestic market, offset the fall in exports
- EBITDA was +3% higher at €9 million



Mediterranean

(€ million)	2021	2020	Change (reported)	Change (at constant scope and exchange rates)
Sales	103	75	+37.4%	+71.5%
EBITDA	-6	-9	+35.5%	+35.4%
EBIT	-16	-18	+11.3%	-0.5%

In Turkey

- The recovery in the construction market remains on track
 - despite ongoing currency depreciation and pandemic effect on the macroeconomic and sector environment
- Sales at €69 million, up +71%
- EBITDA improved to €2 million, after a small loss in H1 2020

- In **Egypt**, sales at €34 million, up +73%
 - EBITDA loss of -€8 million vs -€9million in H1 2020
 - Conclusion of a market regulation agreement between the Egyptian government and all producers
 - Approved by the Competition Authority
 - Aims to create a more rational framework for the various market participants



Africa

(€ million)	2021	2020	Change (reported)	Change (at constant scope and exchange rates)
Sales	167	140	+19.4%	+19.7%
EBITDA	35	32	+11.4%	+11.8%
EBIT	18	15	+20.8%	+21.5%

In Africa, the sector environment continues to be favourable despite the pandemic crisis

- In *Cement*, sales up +20% with a boost provided by the dynamic trends in the West African market, especially in Senegal, and the ramp-up of the new grinding station in Mali
 - Selling prices in Senegal lower than in H1 2020 with the introduction of the new tax on cement in May 2020
 - EBITDA up +10%

- Aggregates in Senegal recorded sales of €15 million, up +17%
 - Gradual resumption of major government projects against the background of favourable pricing trends
 - EBITDA rose +21%



Highlights
Half-Year 2021 Results
Analysis by geographical region

➤ Balance sheet and cash-flow 2021 outlook





Net debt of €1,320 million versus €1,202 million at end 2020

Consolidated equity of €2,459 million

Gearing of 53.7%

versus 52.9% at end June 2020

Leverage of 2.05x

versus 2.49x at end June 2020

Solid balance sheet



- Cash flow of €240 million up +43.9% in line with the increase in operational profitability
- Net capital expenditure of €170 million (for a large part related to the new kiln-line at Ragland, Alabama, USA)
- Free Cash flow of -€52 million

Cash flow & Capex



Highlights
Half-Year 2021 Results
Analysis by geographical region
Balance sheet and cash-flow

2021 outlook





2021 outlook

■ The Group expects an increase in EBITDA over the full year despite:

- Unfavourable exchange rate trends
- Rise in energy costs expected to increase by **around +9%** in 2021 (negative impact exclusively in H2)
- Unfavourable base of comparison in the third quarter of 2021, and, to a lesser extent, the fourth quarter of 2021

■ The Group is keeping up its investment drive focusing chiefly on:

- The construction of the new kiln at the Ragland plant in the United States
- A drive to incrementally boost capacity at production facilities in India and to invest in new terminals to expand its market and lower logistics costs
- And, lastly, the ramp-up in projects to meet the carbon footprint reduction targets
- Accordingly, industrial capital expenditure is expected to be at around €385 million



Q&A session

